

Police Department

MONTHLY REPORT
October 2020

Professionalism

Integrity

Respect

Compassion

Inside This Issue

Department Highlights 1–4
At-a-Glance Statistics 5–9

DEPARTMENT HIGHLIGHTS

October 2020

Halloween

The New Albany Police Department participated in Trick or Treat on Halloween. Multiple officers along with Chaplain Lowery patrolled New Albany neighborhoods and safely passed candy out to trick or treaters while also promoting safety. Although the COVID-19 pandemic has changed the way many participated this year, the department shared safety tips that would allow children to engage in Halloween.









DEPARTMENT HIGHLIGHTS

October 2020

Drug Take Back Day

In partnership with the Plain Township Fire Department, the New Albany Police Department participated in the Drug Enforcement Agency's Drug Take Back Initiative on October 24th. This initiative allows citizens the opportunity to turn in unwanted medications for proper destruction. Sergeant Fernander and Officer Kelly operated a site at the Plain Township Fire Department and collected 48.7 pounds of unwanted medications. The unwanted medication will be safely destroyed and will no longer be available for potential abuse or accidental poisoning. The proper destruction will mean that the medication will not make its way into our water supply.

In addition to Drug Take Back Days, the City of New Albany operates a drug drop off box in the lobby of the police department. Citizens can bring their unwanted medications (pills/capsules only) and deposit them in the drop box for destruction.



DUI Enforcement Initiative


The New Albany Police Department participated in the state-wide D.U.I. Enforcement initiative which is led by the National Highway Traffic Safety Administration. Officers made several traffic stops for moving and equipment violations. These saturated patrols are focused on impacting the traffic deaths and injuries that often stem from impaired and/or reckless driving during holidays.

DEPARTMENT HIGHLIGHTS

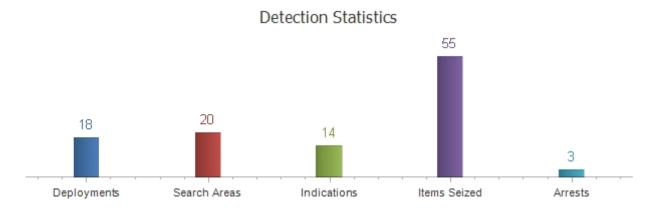
October 2020

K9 Amigo Deployment Summary

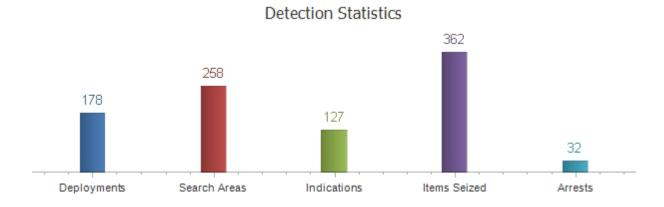
During the month of October, Amigo and his handler conducted 18 detection deployments. He had 14 indications and seized over 50 items. As a result of their work, there were three arrests made.



October 2020



YTD 2020



DEPARTMENT HIGHLIGHTS

October 2020

Chaplain Activities

I. Administrative Information	
Chaplain Name: Debra Lowery	Month / Year: October 2020

II. Activity S	<u>Summary</u>	
Cat	Activity	Time Involved (hours)
A	Services to NAPD Personnel and Community	6
В	Support to Other Agencies	2
С	Indirect Services (administrative duties, reporting, training, etc.)	9
	TOTAL	17

III. Activity Detail

Activities this month included:

- Death notification training presented by Sgt. Wilson from the Columbus Division of Police Accident Investigation Unit (sponsored by MADD).
- Community outreach ride-a-long with Officer Pack during the community's Trick or Treat on October 31st.

CT	$\mathbf{A} \mathbf{T}$	TO	
	\mathbf{A} \mathbf{I}		

		0 1 0010	*****	
Citation Information	October 2020	October 2019	YTD 2020	YTD 2019
Accident Citation	24	22	114	170
Non-Accident Citation	60	83	679	881
Parking Citation	1	5	30	60
Total Citations	85	110	823	1111
Accident Report Information	October 2020	October 2019	YTD 2020	YTD 2019
Property Accident	19	21	104	204
Injury Accident	5	6	40	64
Fatal Accident	0	0	0	0
Total Accident Reports	24	27	144	268

Calls for Service	October 2020	October 2019	YTD 2020	YTD 2019
Total Calls for Service	328	424	3877	4456

Training Hours	October 2020	October 2019	YTD 2020	YTD 2019
Internal	0	0	319.5	421.4
External	89	78.6	957.75	912.1
Total Training Hours	89	78.6	1277.25	1333.5

Miscellaneous Statistics	October 2020	October 2019	YTD 2020	YTD 2019
911 Calls	78	110	784	1073
911 Texts	0	0	2	5
Assist Other Agency	25	31	196	283
False Alarm Reports	35	53	463	666
House Checks	180	221	2045	1327
My PD App (Tips, Questions, Compliments)	1	0	16	12
Motor Vehicle Assists	9	4	62	93
Property Impounds	206	133	1337	844
Towed Vehicles	17	19	146	230

Top 8 Statistics	October 2020	October 2019	YTD 2020	YTD 2019
Total Hours	12	18	119	153
Total Citations	6	14	93	178
Total Warnings	7	28	134	210

Top 8 Locations

School Zones (all)

Dublin Granville b/t Harlem & Fodor Rd (Speed)

Dublin Granville b/w Harlem & Fodor near Crosswalk (Speed)

Fodor @ Swickward Woods (Failure to Yield/Stop Sign)

Harlem Rd b/w US62 & James River Rd (Speed)

New Albany Rd E. b/w Bevelhymer & Dean Farm (Speed)

Greensward near Beecher Ct (Speed)

New Albany Links Dr. b/w Walnut & New Albany Rd E

(Speed)

CRIMINAL OFFENSES REPORTED

Part I Offenses Reported	October 2020	October 2019	YTD 2020	YTD 2019
Aggravated Assault	0	1	6	4
All Other Larceny	4	2	30	28
Arson	0	0	0	0
Breaking and Entering/Burglary	1	1	17	18
Justifiable Homicide (Not a Crime)	0	0	0	0
Motor Vehicle Theft	1	2	6	9
Murder/Non-Negligent Manslaughter	0	0	0	0
Pocket-Picking	0	0	3	0
Purse Snatching	0	0	0	0
Rape - Forcible	0	0	1	0
Robbery	0	0	1	0
Sexual Assault With an Object	0	0	2	0
Shoplifting	0	0	1	6
Sodomy - Forcible	0	0	0	0
Theft From Building	2	3	22	16
Theft From Coin Operated Machine	0	0	0	0
Theft From Motor Vehicle	3	13	35	38
Theft Of Motor Vehicle Parts/Acces.	0	1	2	2

Part II Offenses Reported	October 2020	October 2019	YTD 2020	YTD 2019
Abduction	0	0	4	2
All Other Offense	4	4	50	26
Animal Cruelty	0	0	0	0
Assault (Simple)	4	7	48	31
Bad Checks	0	0	2	2
Bribery	0	0	0	0
Curfew/Loitering/Vagrancy	0	0	0	0
Disorderly Conduct	0	1	3	5
Drug Offense	17	8	144	132
Drug Equipment/Drug Paraphernalia	14	12	127	113
Drunkenness	0	0	1	0
Embezzlement	0	0	0	0
Extortion	0	0	1	2
False Pretenses/Swindle	0	4	7	12
Family Offense (Non-Violent)	0	0	0	0
Fondling - Forcible	0	1	2	5
Forgery/Counterfeiting	0	1	2	6
Fraud - Credit Card/Auto Teller	0	1	9	4

Fraud - Welfare	0	0	0	0
Fraud - Wire	0	0	0	0
Gambling - Betting or Wagering	0	0	0	0
Gambling - Equipment Violations	0	0	0	0
Gambling - Operating or Promoting	0	0	0	0
Hacking Computer Invasion	0	1	1	1
Human Trafficking - Commercial Sex Crimes	0	0	0	0
Human Trafficking - Involuntary Servitude	0	0	1	0
Identity Theft / Impersonation	5	2	22	24
Incest	0	0	0	0
Intimidation	3	10	25	21
Liquor Laws	5	3	34	34
Manslaughter - Negligent	0	0	0	0
OVI	12	10	84	99
Peeping Tom	0	0	0	2
Pornography/Obscene Material	1	0	8	5
Prostitution	0	0	0	0
Prostitution - Assisting or Promoting	0	0	1	0
Prostitution - Purchasing	0	0	0	0
Rape - Statutory	0	0	1	0
Runaways (Under 18)	0	0	0	0
Sex Offenses	0	1	0	1
Sports Tampering	0	0	0	0
Stolen Property; buying; receiving; possessing	0	0	5	4
Tampering with Evidence	0	0	0	0
Trespass of Real Property	2	0	8	8
Vandalism	3	7	38	16
Weapons; Carrying; Possessing, etc.	0	0	19	9

INCIDENTS REPORTED

Incidents Reported	October 2020	October 2019	YTD 2020	YTD 2019
DOA	0	1	1	4
Domestic Dispute - Non Violent	2	5	39	37
Humane Destruction of Animal	0	1	2	3
Lockouts	19	25	151	181
Mental Health Crisis	1	0	6	7
Push Bumper Release	0	0	0	4
Suicide	0	0	1	1
Suicide Attempt	1	4	12	18

TOTALS

Total Reports Taken	October 2020	October 2019	YTD 2020	YTD 2019	
	104	132	985	940	

ARRESTS

Arrest Summary	October 2020		October 2019		YTD 2020		YTD 2019	
	Felony	Misde- meanor	Felony	Misde- meanor	Felony	Misde- meanor	Felony	Misde- meanor
Total Adults Arrested	5	15	2	21	52	134	49	223
Total Juveniles Arrested	0	6	1	6	0	8	1	10
Total Arrests	5	21	3	27	52	142	50	233

Adults Charges	October 2020		October 2019		YTD 2020		YTD 2019	
	Felony	Misde- meanor	Felony	Misde- meanor	Felony	Misde- meanor	Felony	Misde- meanor
Total Adult Charges	7	40	2	21	63	313	46	369
Abduction/Kidnapping	0	0	0	0	1	2	0	1
Aggravated Vehicular Assault	0	0	0	0	0	0	0	0
Aggravated Vehicular Homicide	0	0	0	0	0	0	0	0
Assault	0	1	0	0	5	18	1	11
Breaking and Entering	0	0	0	0	0	0	0	0
Burglary	0	0	0	0	1	0	0	0
Contributing to Unruliness of Minor	0	0	0	0	0	0	0	0
Criminal Damaging/Vandalism	0	0	0	0	0	1	0	0
Criminal Mischief	0	0	0	0	0	0	0	0
Criminal Trespass	0	0	0	0	0	0	0	3
Disorderly Conduct & by Intox	0	0	0	0	0	1	0	1
Domestic Violence	0	0	0	0	0	9	0	3
Drug Instruments/Paraphernalia	0	7	0	5	0	67	0	83
Drug Offense	6	3	1	3	21	47	21	81
Endangering Children	0	0	0	1	0	0	0	2
Falsification	0	0	0	0	0	1	0	0
FTC/FTA Arrest Warrant	0	4	0	1	6	21	10	44
Liquor Laws	0	4	0	0	0	23	0	22
Menacing	1	0	0	0	1	3	0	2
Motor Vehicle Theft/Unauth Use	0	0	0	0	0	0	0	1
Obstructing Official Business/FTC	0	0	0	0	0	8	1	7
OVI	0	12	0	10	4	79	1	96
Possessing Criminal Tools	0	0	0	0	0	0	0	0
Receiving Stolen Property	0	0	0	0	3	0	2	0
Resisting Arrest	0	0	0	1	0	0	0	1
Robbery	0	0	0	0	0	0	0	0
Sexual Offense	0	0	0	0	4	0	0	0
Tampering with Evidence	0	0	1	0	2	0	4	0
Theft/Larceny	0	0	0	0	1	0	0	5
Weapons	0	0	0	0	13	2	6	0
All Other Offenses	0	9	0	0	1	31	0	6

Juvenile Charges	October 2020		October 2019		YTD 2020		YTD 2019	
	Felony	Misde- meanor	Felony	Misde- meanor	Felony	Misde- meanor	Felony	Misde- meanor
Total Juvenile Charges	0	10	1	17	0	14	1	36
All Other Offenses	0	3	0	6	0	5	0	6
Assault	0	2	1	1	0	2	1	2
Curfew	0	4	0	0	0	4	0	0
Criminal Mischief	0	0	0	5	0	0	0	5
Domestic Violence	0	0	0	4	0	0	0	5
Drug Offense	0	0	0	0	0	0	0	4
Drug Paraphernalia	0	0	0	0	0	0	0	4
Liquor Laws	0	0	0	0	0	1	0	3
Obstructing Official Business/FTC	0	1	0	0	0	1	0	0
OVI	0	0	0	0	0	0	0	2
Resisting Arrest	0	0	0	0	0	0	0	0
Receiving Stolen Property	0	0	0	0	0	0	0	0
Theft	0	0	0	0	0	0	0	0
Tobacco	0	0	0	0	0	1	0	4
Motor Vehicle Theft/Unauth Use	0	0	0	0	0	0	0	0
Warrant	0	0	0	1	0	0	0	1
Weapons	0	0	0	0	0	0	0	0