

Police Department

MONTHLY REPORT
July 2023

Professionalism

Integrity

Respect

Compassion

Inside This Issue

Department Highlights 1–3
At-a-Glance Statistics 4–8

DEPARTMENT HIGHLIGHTS

July 2023

4th of July

The New Albany Police Department assisted with the community July 4th festivities. Officers worked the parade and 5k run in the morning along with the festival leading up to the evening fireworks. All of the events were successful with a large turn out from the community. The department also held it's annual barbeque for staff and their families to celebrate the holiday in between their shifts on the extended workday.



Cops & Bobbers

The department hosted its first annual Cops and Bobbers Fishing Derby this month at Bevelhymer Pond. Officer Kelly organized the event and it was extremely successful in its first year with a large turn out and over 340 fish caught! Community outreach events like this one allow officers and department staff to positively interact with community members outside of the typical law enforcement scope. The department would like to thank Cabela's Bass Pro Shops for donating 50 refurbished rods and reels for the event.





DEPARTMENT HIGHLIGHTS July 2023

Training- Active Threat/Medical


Officers and dispatchers participated in active threat training at the New Albany Middle School. Active threat training is done annually by the department and doing so in the school helps familiarize officers with the schools' layout and environment. The training focused on moving within the building, decision making and rendering medical aid to the wounded. This year, the department teamed up with the Plain Township Fire Department to practice rescuing the wounded.





Accreditation

The department is being assessed this year for re-accreditation through the Commission on Accreditation of Law Enforcement Agencies (CALEA). As part of the process, the department welcomed an assessor who conducted an on-site visit to complete inspections, interviews and to view observable operations that help determine if the department is complying with standards. Later this year, the department will appear in front of a CALEA board as the last step in the re-accreditation process.



DEPARTMENT HIGHLIGHTS July 2023

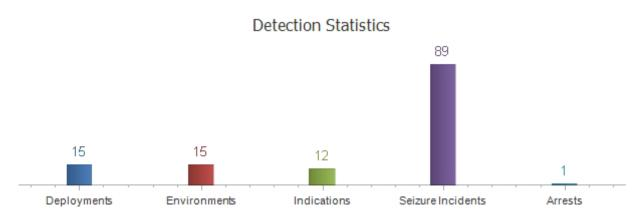
K9 Amigo Deployment Summary

During the month of July, Amigo and his handler conducted 15 detection deployments with 12 indications, resulting in the seizure of over 85 items.

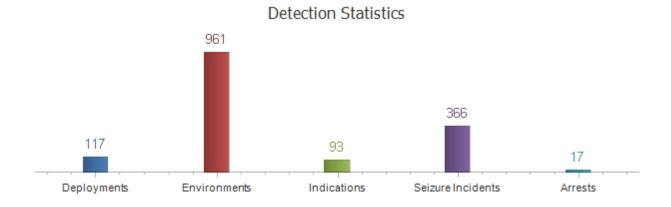
Amigo also celebrated his 6th birthday this month Happy Birthday, Amigo!



July 2023



YTD 2023



1	

Citation Information	July 2023	July 2022	YTD 2023	YTD 2022
Accident Citation	15	12	123	128
Non-Accident Citation	111	115	839	767
Parking Citation	2	3	24	14
Total Citations	128	130	986	909
		1		
Accident Report Information	July 2023	July 2022	YTD 2023	YTD 2022
Property Accident	15	12	109	106
Injury Accident	6	4	31	35
Fatal Accident	0	0	0	0
Total Accident Reports	21	16	140	141

Calls for Service	July 2023	July 2022	YTD 2023	YTD 2022
Total Calls for Service	361	364	2290	2155

Training Hours	July 2023	July 2022	YTD 2023	YTD 2022
Internal	178.5	8	412.5	251
External	183.5	155	1861.1	969.9
Total Training Hours	362	163	2273.6	1220.9

Miscellaneous Statistics	July 2023	July 2022	YTD 2023	YTD 2022
911 Calls	73	233	679	1089
911 Texts	0	1	5	1
Assist Other Agency	19	16	98	137
False Alarm Reports	58	89	375	433
House Checks	182	84	1403	641
My PD App (Tips, Questions, Compliments)	0	0	0	2
Motor Vehicle Assists	3	4	35	43
Property Impounds	282	277	1643	1276
Towed Vehicles	5	15	79	107

Top 8 Statistics	July 2023	July 2022	YTD 2023	YTD 2022
Total Hours	14	9	219	75
Total Citations	10	5	114	62
Total Warnings	26	18	316	118

Top 8 Locations

Bevelhymer Rd (Speed)

Dean Farm Rd (Speed)

Fenway Rd (Speed)

Harrison Rd (Speed)

Lambton Park Rd (Speed)

Market St (Speed and U-Turns)

SR161 (Speed)

US62 near SR161 (Speed and TCD)

CRIMINAL OFFENSES REPORTED

Part I Offenses Reported	July 2023	July 2022	YTD 2023	YTD 2022
Aggravated Assault	1	1	4	4
All Other Larceny	7	4	37	38
Arson	0	0	0	0
Breaking and Entering/Burglary	0	1	3	13
Justifiable Homicide (Not a Crime)	0	0	0	0
Motor Vehicle Theft	1	0	11	6
Murder/Non-Negligent Manslaughter	0	0	0	0
Pocket-Picking	0	0	1	3
Purse Snatching	0	0	0	0
Rape - Forcible	0	0	1	0
Robbery	0	0	0	0
Sexual Assault With an Object	0	0	0	0
Shoplifting	0	0	9	3
Sodomy - Forcible	0	0	0	0
Theft From Building	3	0	7	12
Theft From Coin Operated Machine	0	0	0	0
Theft From Motor Vehicle	3	2	39	12
Theft Of Motor Vehicle Parts/Acces.	0	0	3	2

Part II Offenses Reported	July 2023	July 2022	YTD 2023	YTD 2022
Abduction	0	0	1	0
All Other Offense	9	13	71	45
Animal Cruelty	0	0	0	1
Assault (Simple)	9	7	30	38
Bad Checks	1	0	3	2
Bribery	0	0	0	0
Curfew/Loitering/Vagrancy	2	0	11	2
Disorderly Conduct	1	1	7	11
Drug Offense	24	14	174	107
Drug Equipment/Drug Paraphernalia	12	15	147	101
Drunkenness	0	2	0	3
Embezzlement	0	0	0	0
Extortion	1	0	6	2
False Pretenses/Swindle	1	1	13	6
Family Offense (Non-Violent)	0	0	0	0
Fondling - Forcible	0	0	1	1
Forgery/Counterfeiting	0	0	4	8
Fraud - Credit Card/Auto Teller	0	0	6	3

Fraud - Welfare	0	0	0	0
Fraud - Wire	0	0	0	0
Gambling - Betting or Wagering	0	0	0	0
Gambling - Equipment Violations	0	0	0	0
Gambling - Operating or Promoting	0	0	0	0
Hacking Computer Invasion	0	0	0	0
Human Trafficking - Commerical Sex Crimes	0	0	0	0
Human Trafficking - Involuntary Servitude	0	0	0	0
Identity Theft / Impersonation	7	4	43	33
Incest	0	0	0	0
Intimidation	6	2	23	16
Liquor Laws	12	6	76	35
Manslaughter - Negligent	0	0	0	0
OVI	9	11	59	68
Peeping Tom	0	0	1	0
Pornography/Obscene Material	0	0	7	2
Prostitution	0	0	0	0
Prostitution - Assisting or Promoting	2	1	9	1
Prostitution - Purchasing	0	0	0	0
Rape - Statutory	0	0	0	0
Runaways (Under 18)	0	0	0	0
Sex Offenses	0	0	1	1
Sports Tampering	0	0	0	0
Stolen Property; buying; receiving; possessing	0	5	4	11
Tampering with Evidence	0	0	0	0
Trespass of Real Property	2	1	8	8
Vandalism	3	4	33	26
Weapons; Carrying; Possessing, etc.	3	1	19	18

INCIDENTS REPORTED

Incidents Reported	July 2023	July 2022	YTD 2023	YTD 2022			
DOA	1	0	6	2			
Domestic Dispute - Non Violent	3	3	15	25			
Humane Destruction of Animal	0	0	1	3			
Lockouts	12	14	90	94			
Mental Health Crisis	1	3	9	16			
Push Bumper Release	0	0	0	0			
Suicide	0	0	0	0			
Suicide Attempt	0	0	5	9			
TOTALS							

Total Reports Taken	July 2023	July 2022	YTD 2023	YTD 2022
	136	116	998	791

ARRESTS

	July 2023		July 2022		YTD 2023		YTD 2022	
Arrest Summary	Felony	Misde- meanor	Felony	Misde- meanor	Felony	Misde- meanor	Felony	Misde- meanor
Total Adults Arrested	1	13	3	22	28	129	36	130
Total Juveniles Arrested	0	0	1	3	1	10	1	4
Total Arrests	1	13	4	25	29	139	37	134

Adults Charges	July 2023		July 2022		YTD 2023		YTD 2022	
	Felony	Misde- meanor	Felony	Misde- meanor	Felony	Misde- meanor	Felony	Misde- meanor
Total Adult Charges	1	19	6	40	34	184	55	288
Abduction/Kidnapping	0	0	0	0	0	0	0	0
Aggravated Vehicular Assault	0	0	0	0	0	0	1	0
Aggravated Vehicular Homicide	0	0	0	0	0	0	0	0
Assault	0	1	0	3	1	7	3	11
Breaking and Entering	0	0	0	0	0	0	0	0
Burglary	0	0	0	0	0	0	0	0
Contrbuting to Unruliness of Minor	0	0	0	0	0	0	0	0
Criminal Damaging/Vandalism	0	0	0	0	0	0	0	0
Criminal Mischief	0	0	0	0	0	0	0	1
Criminal Trespass	0	0	0	0	0	0	0	0
Disorderly Conduct & by Intox	0	1	0	3	0	2	0	5
Domestic Violence	0	3	0	3	0	10	0	14
Drug Instruments/Paraphernalia	0	1	0	3	0	23	0	57
Drug Offense	0	1	1	2	11	11	8	40
Endangering Children	0	0	0	3	1	0	0	4
Falsification	0	0	0	0	0	3	0	0
FTC/FTA Arrest Warrant	1	0	4	6	6	28	12	43
Liquor Laws	0	4	0	1	0	30	0	19
Menacing	0	0	0	1	1	2	1	3
Motor Vehicle Theft/Unauth Use	0	0	0	0	0	0	0	0
Obstructing Official Business/FTC	0	0	0	0	1	6	0	8
OVI	0	6	0	11	3	47	9	60
Possessing Criminal Tools	0	0	0	0	0	0	0	0
Receiving Stolen Property	0	0	1	0	1	0	3	0
Resisting Arrest	0	0	0	0	0	1	0	3
Robbery	0	0	0	0	0	0	0	0
Sexual Offense	0	0	0	0	2	7	0	0
Tampering with Evidence	0	0	0	0	0	0	1	0
Theft/Larceny	0	1	0	0	0	1	1	3
Weapons	0	0	0	0	7	2	14	1
All Other Offenses	0	1	0	4	0	4	2	16

Juvenile Charges	July 2023		July 2022		YTD 2023		YTD 2022	
	Felony	Misde- meanor	Felony	Misde- meanor	Felony	Misde- meanor	Felony	Misde- meanor
Total Juvenile Charges	0	4	1	5	3	43	1	14
All Other Offenses	0	0	1	0	0	4	1	0
Assault	0	0	0	0	1	0	0	1
Curfew	0	1	0	4	0	16	0	7
Criminal Mischief	0	0	0	0	0	0	0	0
Domestic Violence	0	0	0	0	0	0	0	1
Drug Offense	0	1	0	1	0	3	0	1
Drug Paraphernalia	0	0	0	0	0	3	0	2
Liquor Laws	0	1	0	0	0	10	0	1
Obstructing Official Business/FTC	0	0	0	0	0	2	0	1
OVI	0	1	0	0	0	3	0	0
Resisting Arrest	0	0	0	0	0	0	0	0
Receiving Stolen Property	0	0	0	0	0	0	0	0
Theft	0	0	0	0	1	1	0	0
Tobacco	0	0	0	0	0	1	0	0
Motor Vehicle Theft/Unauth Use	0	0	0	0	1	0	0	0
Warrant	0	0	0	0	0	0	0	0