

Police Department MONTHLY REPORT March 2024

## Professionalism

# Integrity

# Respect

# Compassion

#### **Inside This Issue**

Department Highlights1–3At-a-Glance Statistics4-8

### DEPARTMENT HIGHLIGHTS March 2024

#### **Citizen Police Academy Graduation**

The New Albany Police Department would like to thank the 24 residents who completed the 2024 New Albany Citizen Police Academy. The participants graduated on March 6th after nine weeks of both classroom and hands-on training. They were given the opportunity to participate in firearms training, shoot/don't shoot scenarios, crime scene processing and K9 enforcement. The academy provides the department staff and attendees an opportunity to build positive relationships within the community while also giving insight into the city's police department. The department would also like to thank all of the staff that helped support and manage the citizen police academy.





### DEPARTMENT HIGHLIGHTS March 2024

#### HART Event

The police department partnered with Health Awareness & Recovery Together (HART) and the New Albany Plain Local Schools to hold the second "Hidden in Plain Sight" event. Parents were invited to learn about signs of substance abuse in children and hear from professionals about how they can combat the opioid epidemic and support their children. Probation Officer Boyd and Sergeant Fernander organized the successful event and would like to thank all of the agencies that provided resources to parents during the event; ADAMH, Concord Counseling, Franklin County Public Health, Nationwide Children's Hospital, Rapid Response Emergency Addiction Crisis Team (RREACT) and the Plain Township Fire Department.






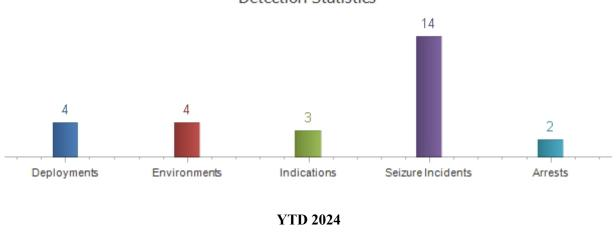


### K9 Amigo Deployment Summary

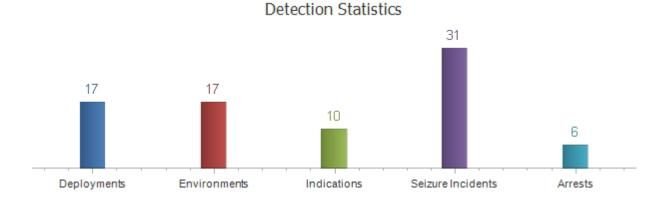
During the month of March, Amigo and his handler conducted four detection deployments with three indications, resulting in the seizure of 14 items and two arrests.



March 2024



Detection Statistics



## **STATISTICS**

Citation Information	March 2024	March 2023	YTD 2024	YTD 2023
Accident Citation	21	20	50	59
Non-Accident Citation	121	147	363	372
Parking Citation	13	0	27	9
Total Citations	155	167	440	440
Accident Report Information	March 2024	March 2023	YTD 2024	YTD 2023
Property Accident	24	16	70	52
Injury Accident	5	4	16	15

Total Accident Reports	29	20	86	67
Fatal Accident	0	0	0	0
Injury Accident	5	4	16	15

Calls for Service	<b>March 2024</b>	<b>March 2023</b>	YTD 2024	YTD 2023	
Total Calls for Service	271	303	825	822	

Training Hours	March 2024	<b>March 2023</b>	YTD 2024	YTD 2023
Internal	15	36	28	43
External	240.75	158.9	532.64	302.4
Total Training Hours	255.75	194.9	560.64	345.4

Miscellaneous Statistics	March 2024	March 2023	YTD 2024	YTD 2023
911 Calls	110	123	321	325
911 Texts	0	0	0	0
Assist Other Agency	9	26	26	62
False Alarm Reports	45	64	155	162
House Checks	301	122	637	367
Motor Vehicle Assists	9	8	24	21
Property Impounds	103	201	329	469
Towed Vehicles	12	15	40	43

Top 8 Statistics	March 2024	March 2023	YTD 2024	YTD 2023
Total Hours	32	18	99	39
Total Citations	22	8	53	39
Total Warnings	25	20	97	60
Top 8 Locations				
Beech Rd (Speed)				
Cedarbrook Dr area (Speed and TCD) Central College Rd near A&F Back lot (Exiting from Private Dr)				
Dublin Granville Rd near Taylor Farm (Speed) Dublin Granville Rd (Vehicles driving in wrong lane of travel during school p/u and drop-off times) New Albany Rd E near Tripplett Sq (Speed especially during bus p/u and drop-off times)				
School Zones (Speed and TCD) SR161 Construction Zone area (Speed)				

## **CRIMINAL OFFENSES REPORTED**

Part I Offenses Reported	March 2024	March 2023	YTD 2024	YTD 2023
Aggravated Assault	0	0	0	2
All Other Larceny	0	1	13	9
Arson	1	0	1	0
Breaking and Entering/Burglary	0	0	1	1
Justifiable Homicide (Not a Crime)	0	0	0	0
Motor Vehicle Theft	0	0	7	5
Murder/Non-Negligent Manslaughter	0	0	0	0
Pocket-Picking	0	1	2	1
Purse Snatching	0	0	0	0
Rape - Forcible	0	0	0	0
Robbery	1	0	1	0
Sexual Assault With an Object	0	0	0	0
Shoplifting	4	0	7	9
Sodomy - Forcible	0	0	0	0
Theft From Building	0	1	3	3
Theft From Coin Operated Machine	0	0	0	0
Theft From Motor Vehicle	2	4	20	8
Theft Of Motor Vehicle Parts/Acces.	0	0	0	0

Part II Offenses Reported	March 2024	March 2023	YTD 2024	YTD 2023
Abduction	0	0	0	1
All Other Offense	7	11	17	33
Animal Cruelty	0	0	1	0
Assault (Simple)	2	3	12	10
Bad Checks	0	0	0	0
Bribery	0	0	0	0
Curfew/Loitering/Vagrancy	1	1	1	5
Disorderly Conduct	1	0	2	1
Drug Offense	13	30	31	82
Drug Equipment/Drug Paraphernalia	9	31	24	71
Drunkenness	0	0	0	0
Embezzlement	0	0	0	0
Extortion	0	0	0	2
False Pretenses/Swindle	1	0	1	6
Family Offense (Non-Violent)	0	0	0	1
Fondling - Forcible	0	0	0	1
Forgery/Counterfeiting	0	0	1	1
Fraud - Credit Card/Auto Teller	1	0	2	1

Fraud - Welfare	0	0	0	0
Fraud - Wenale	0	0	1	2
Gambling - Betting or Wagering	0	0	0	0
Gambling - Equipment Violations	0	0	0	0
Gambling - Operating or Promoting	0	0	0	0
Hacking Computer Invasion	0	0	0	0
Human Trafficking - Commerical Sex Crimes	0	0	0	0
Human Trafficking - Involuntary Servitude	0	0	0	0
Identity Theft / Impersonation	3	4	7	12
Incest	0	0	0	0
Intimidation	2	1	7	4
Liquor Laws	8	10	35	27
Manslaughter - Negligent	0	0	0	0
OVI	7	10	27	30
Peeping Tom	0	0	0	0
Pornography/Obscene Material	0	2	0	3
Prostitution	0	0	0	0
Prostitution - Assisting or Promoting	7	0	7	0
Prostitution - Purchasing	0	0	0	0
Rape - Statutory	0	0	0	0
Runaways (Under 18)	0	0	0	0
Sex Offenses	0	0	0	1
Sports Tampering	0	0	0	0
Stolen Property; buying; receiving; possessing	0	0	1	1
Tampering with Evidence	0	0	0	0
Trespass of Real Property	0	2	4	4
Vandalism	17	5	50	11
Weapons; Carrying; Possessing, etc.	1	2	4	12

## **INCIDENTS REPORTED**

Incidents Reported	March 2024	March 2023	YTD 2024	YTD 2023
DOA	0	2	2	4
Domestic Dispute - Non Violent	4	3	8	6
Humane Destruction of Animal	0	0	0	1
Lockouts	12	9	38	28
Mental Health Crisis	1	1	9	5
Push Bumper Release	0	0	0	0
Suicide	0	0	0	0
Suicide Attempt	1	2	2	4
	TOTALS			
Total Reports Taken	March 2024	March 2023	YTD 2024	YTD 2023
	106	136	349	408

## ARRESTS

	March 2024		March 2023		YTD 2024		YTD 2023	
Arrest Summary	Felony	Misdemeanor	Felony	Misdemeanor	Felony	Misdemeanor	Felony	Misdemeanor
Total Adults Arrested	3	29	3	27	8	63	16	68
Total Juveniles Arrested	0	1	0	1	0	7	0	3
Total Arrests	3	30	3	28	8	70	16	71

			D 2024	YT	D 2023			
Adults Charges	Felony	Misdemeanor	Felony	Misdemeanor	Felony	Misdemeanor	Felony	Misdemeanor
Total Adult Charges	4	47	1	21	11	93	19	88
Abduction/Kidnapping	0	0	0	0	0	0	0	0
Aggravated Vehicular Assault	0	0	0	0	0	0	0	0
Aggravated Vehicular Homicide	0	0	0	0	0	0	0	0
Assault	0	1	0	1	0	3	1	3
Breaking and Entering	0	0	0	0	0	0	0	0
Burglary	0	0	0	0	0	0	0	0
Contributing to Unruliness of Minor	0	0	0	0	0	0	0	0
Criminal Damaging/Vandalism	0	0	0	0	0	0	0	0
Criminal Mischief	0	0	0	0	0	0	0	0
Criminal Trespass	0	0	0	0	0	0	0	0
Disorderly Conduct & by Intox	0	0	0	0	0	0	0	0
Domestic Violence	0	0	0	1	0	2	0	3
Drug Instruments/Paraphernalia	0	0	0	2	0	1	0	15
Drug Offense	0	0	0	1	1	1	7	7
Endangering Children	0	0	0	0	0	0	0	0
Falsification	0	14	0	0	0	15	0	2
FTC/FTA Arrest Warrant	2	19	1	5	4	39	2	14
Liquor Laws	0	2	0	2	0	4	0	12
Menacing	1	0	0	0	1	0	0	0
Motor Vehicle Theft/Unauth Use	0	0	0	0	1	0	0	0
Obstructing Official Busi- ness/FTC	0	0	0	0	0	2	1	3
OVI	0	7	0	9	0	22	2	25
Possessing Criminal Tools	0	0	0	0	0	0	0	0
Receiving Stolen Property	0	0	0	0	1	0	1	0
Resisting Arrest	0	0	0	0	0	0	0	1
Robbery	1	0	0	0	1	0	0	0
Sexual Offense	0	4	0	0	0	4	0	0
Tampering with Evidence	0	0	0	0	0	0	0	0
Theft/Larceny	0	0	0	0	2	0	5	2
Weapons	0	0	0	0	0	0	0	1
All Other Offenses	0	0	0	0	0	0	0	0

Juvenile Charges	March 2024		March 2023		YTD 2024		YTD 2023	
	Felony	Misde- meanor	Felony	Misde- meanor	Felony	Misde- meanor	Felony	Misde- meanor
Total Juvenile Charges	0	2	0	3	0	9	0	13
All Other Offenses	0	1	0	0	0	2	0	3
Assault	0	0	0	0	0	0	0	0
Curfew	0	0	0	1	0	0	0	4
Criminal Mischief	0	0	0	0	0	1	0	0
Domestic Violence	0	0	0	0	0	0	0	0
Drug Offense	0	0	0	1	0	0	0	1
Drug Paraphernalia	0	0	0	1	0	2	0	2
Liquor Laws	0	0	0	0	0	0	0	1
Obstructing Official Business/FTC	0	0	0	0	0	0	0	1
OVI	0	0	0	0	0	0	0	0
Resisting Arrest	0	0	0	0	0	0	0	0
Receiving Stolen Property	0	0	0	0	0	3	0	0
Theft	0	0	0	0	0	0	0	0
Tobacco	0	0	0	0	0	0	0	1
Motor Vehicle Theft/Unauth Use	0	0	0	0	0	0	0	0
Warrant	0	1	0	0	0	1	0	0